

UNIVERSAL CLIP HYBRID 8-18





clip hybrid 8-18 The benefits




Can be dismantled locally



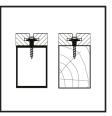
Absorbs wood composite movement



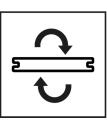
Quick and easy to fit



High tensile strength



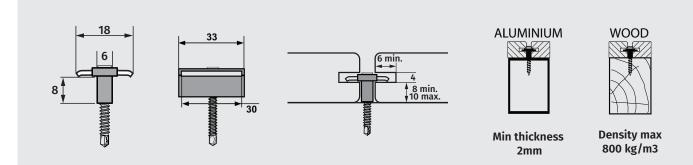
Fixing on wood and aluminium joists



Compatible with reversible blades (from 20 to 26 mm x 150 mm max.)







COBRA® HYBRID 8-18 Ideal for installation composite decking





Inox AISI410

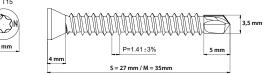
AIS

Inox AISI410

HYBRID 8-18 S AND M CLIP SCREWS

Screw characteristics

- AISI410 stainless steel screws 4.2 x 27 mm size S and 35 mm size M
- Borrow Torx TX15
- Self-drilling tip
- Drilling capacity in aluminium: 3 mm
- Drilling in hardwood with a density of up to 800 kg/m3
- Reduced 6 mm diameter head
- Black lacquer

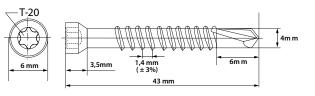




HYBRID CLIP SCREWS 8-18 L

Screw characteristics

- 4.8 x 43 mm AISI410 stainless steel screws
- Borrow Torx TX20
- Self-drilling tip
- Drilling capacity in aluminium: 4 mm
- Drilling in hardwood with a density of up to 900 kg/m3
- Reduced 6 mm diameter head
- Black lacquer





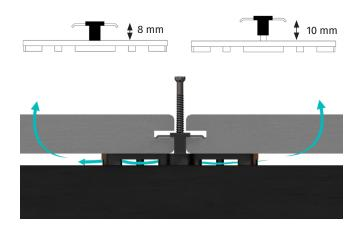
AIRSPACER Installation & benefits



Cobra Airspacer **promotes ventilation** between the board and the joist without affecting the action of the fixing clip or the movement of the wood.

Its customised design fits perfectly under the honeycomb base of the Cobra Hybrid clips for quick and easy installation.

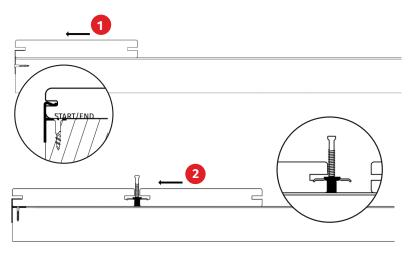
The Airspacer shim helps to limit the shearing effect on the fixing screw.

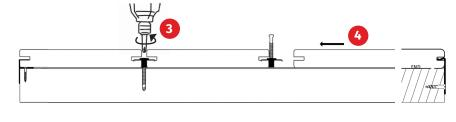




Code FR	Code NL	Code EAN	Qty/package	Weight (kg)
1040	2619	3700421810406	8	0,75

Installation





1. Fix the Start/End clips to the end of the joists, then insert the first board.

2. Insert the Hybrid clips in the board's groove without screwing them down, then place the next board in touch with the clip's base.

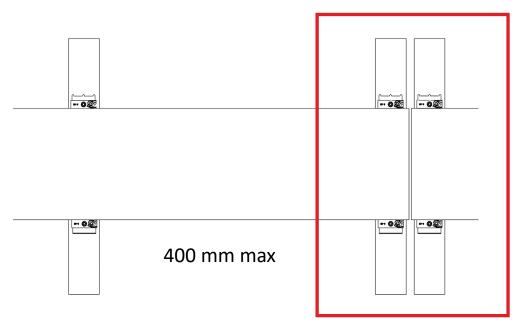
3. Screw on the Hybrid clips, while holding the boards on either side to ensure a perfect perpendicular fixing.

4. Repeat the operation and finish with the Start/End clip to fix the last board.



The use of clamps is highly recommended. It facilitates and optimizes the clips installation, enabling fast and precise screwing of several boards in a row.

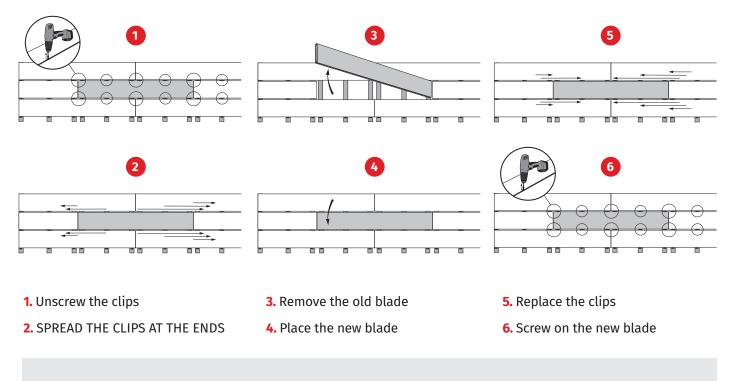
Installation rules

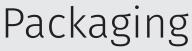


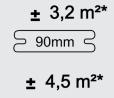
Double joisting at the ends of the boards


CLIP HYBRID 8-18


Replacing a blade

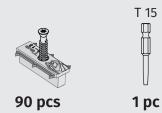












*Rating with a 40mm centre to centre joists distance

Sizes	Code FR	Code NL	Code EAN	Qty/ package	Qty/pallet	Weight (kg)
8-18 S	FR1989	NL2918	3700421819898	8	640	0,88
8-18 M	FR0993	NL2174	3700421809936	8	640	0,88
8-18 L	FR1987	NL 2919	3700421819874	8	640	0,88

cobrafastener.com